A Computational Framework for Data-Driven Distributed Resilient Control of Traffic Corridors

Final Report

USDOT # DTRT 13-G-UTC57

February 2018

 $Principal\ Investigator:$

Ketan Savla
Sonny Astani Department of Civil & Environmental Engineering
3620 S. Vermont Avenue, KAP 254A, University of Southern California
Los Angeles, CA 90089-2531
Tel: 213-740-0670 Fax: 213-744-1426

ksavla@usc.edu

Disclaimer Statement

The contents of this report reflect the views of the authors, who are responsible for the accuracy of the data and information presented herein. This document is disseminated under the sponsorship of the Department of Transportation, University Transportation Centers Program, the California Department of Transportation and the METRANS Transportation Center in the interest of information exchange. The U.S. Government, the California Department of Transportation, and the University of Southern California assume no liability for the contents or use thereof. The contents do not necessarily reflect the official views or policies of the State of California, USC, or the Department of Transportation. This report does not constitute a standard, specification, or regulation.

Abstract

We consider traffic flow dynamics for a network of signalized intersections, where the outflow from every link is constrained to be equal to a given capacity function if the queue length is positive, and equal to the minimum of cumulative inflow and capacity function otherwise. Inter-link travel times are modeled by fixed parameters. In spite of the resulting dynamics being discontinuous, recent work has proved existence and uniqueness of the resulting queue length trajectory if the inter-link travel time parameters are strictly bounded away from zero. The proof, which also suggests a constructive procedure, relies on showing desired properties on contiguous time intervals of length equal to the minimum among all link travel time parameters. We provide an alternate framework to obtain queue length trajectories as solution to delay differential equations, where link outflows are obtained from the provably unique solution to a linear program. Existence and uniqueness of the solution to the proposed model for traffic flow dynamics is established for piecewise constant external inflow and capacity functions. Additionally, if the external inflow and capacity functions are periodic and satisfy a stability condition, then there exists a globally attractive periodic orbit. We provide an iterative procedure to compute this periodic orbit. A periodic trajectory is iteratively updated for every link based on updates to a specific time instant when its queue length transitions from being zero to being positive. The update for a given link is based on the periodic trajectories computed in the previous iteration for its upstream links. The resulting iterates are shown to converge uniformly monotonically to the desired periodic orbit.

Contents

1	Disclosure	5
2	Acknowledgements	5
3	Introduction	6
4	The Setup for the Study 4.1 Traffic Flow Dynamics	8 8 10 11 11
5	Steady State Computation for an Isolated Link	12
6	Steady State Computation For a Network	15
7	Simulations 7.1 MATLAB simulations	16 17 18
8	Throughput Evaluation of Proportionally Fair Algorithm in Micro-simulations 8.1 Outer Approximation of the Throughput Region	21 22 23 23
9	Technical Proofs 9.1 Proof of Proposition 1	24 24 24 25 27
10	Conclusions and Recommendations	28
11	Implementation	28
12	References	29

List of Tables

1	External inflow values	L
2	Parameters of link capacity functions	L
3	Parameters of link capacity functions)(
4	External inflow on links located on the boundary of the network)(
5	Link travel time parameters)

1 Disclosure

Not Applicable

2 Acknowledgements

This research was performed in collaboration with P. Hosseini at the University of Southern California. The author acknowledges Mr. Siyuan Yao and Mr. Anshul Rawat for help with the simulations in PTV VISSIM, and thanks the Integrated Media Systems Center at USC for providing us the loop detector data.

3 Introduction

Modeling of traffic flow dynamics for signalized arterial networks has to strike a tradeoff between the ability to capture variations induced by alternating red/green phases and computational complexity of the resulting framework for the purpose of performance evaluation and control synthesis. Store-and-forward models, e.g., see [1], approximate the dynamics by replacing a time-varying outflow due to alternating green and red phase on a link with an *equivalent* average outflow. Such models have been used for optimal green time split control, e.g., see [2,3]. Continuous-time versions of these models have also been used for green time control, e.g., in [4]. However, the approximation does not model the effect of offsets and cycle lengths. These limitations are overcome by discrete-event models, which have been utilized for optimal control synthesis for isolated signalized intersections in some cases, e.g., see [5,6].

[7] proposed and analyzed a model, which captures offset and cycle times in the same spirit as discrete-event models. In particular, in [7], a fixed-time control setting is considered, where every link is endowed with a given capacity function, that specifies the maximum possible outflow from a link as a function of time. In order to maintain non-negativity of queue lengths, the outflow from every link is constrained to be equal to the capacity function if the queue length is positive, and equal to the minimum of cumulative inflow and capacity function otherwise. The inter-link travel times are modeled by constant (i.e., independent of queue length) parameters, e.g., δ_{ji} for travel time from link j to i. In spite of the resulting dynamics being discontinuous, it was shown in [7] that the traffic dynamics admits a unique queue length trajectory if the parameters δ_{ji} are bounded away from zero. The proof, which also suggests a constructive procedure, relies on showing desired properties on contiguous time intervals of length equal to the minimum among all δ_{ji} .

The model parameters δ_{ji} , which correspond to inter-link travel times (rather than being actual inter-link travel-times), are to be estimated, e.g., by fitting to data. Such a fitting process might encounter small values of δ_{ji} for some links, and hence a small value for $\underline{\delta} := \min_{i,j} \delta_{ji}$. As explained above, the complexity for solving the model in [7] is related to $\underline{\delta}$. In this study, we propose an alternate framework which allows the parameters δ_{ji} to be ignored, i.e., set to zero, for some or all links. In addition to modeling flexibility, this also allows to tradeoff complexity with accuracy: one can ignore δ_{ji} with small values, and then the complexity scales with the minimum of remaining δ_{ji} .

Specifically, under our model, one obtains queue length trajectories as solution to delay differential equations, where link outflows are obtained from the provably unique solution to a linear program. For given queue lengths, this linear program solves for maximum cumulative outflow from all links subject to constraints imposed by the link capacity functions, and subject to maintaining non-negativity of queue lengths. Existence and uniqueness of the solution to delay differential equations is established for piecewise constant external inflow and capacity functions. The existence and uniqueness result also extends to adaptive control policies, as long as the resulting capacity functions remain piecewise constant. This would happen, e.g., if traffic signal control parameters (green time, cycle length, and offsets) at every intersection are updated once per cycle. The piecewise constant assumption is practically justified because a common model for a capacity function is that it is equal to the saturated capacity during the green phase and zero otherwise, and external inflows can be modeled as a sequence of rectangular pulses representing arriving vehicle platoons. The key idea in the proof is that, under constant inflow and capacity, the set of links with zero queue lengths is monotonically non-decreasing, which implies overall finite discontinuities over any given time interval under the piecewise constant assumption.

If, additionally, the external inflow and capacity functions are periodic and satisfy a stability

condition, then there exists a globally attractive periodic orbit. This result and its proof follows the same structure as in [7], but is adapted to the proposed modeling framework. One consequence of this adaptation is that we work with the ℓ_1 norm, instead of the sup norm in [7], for continuity arguments in our proofs.

Our most novel contribution is a procedure to explicitly calculate the globally attractive periodic orbit. Indeed, this was noted as an important "outstanding open problem" in [7], due to its usefulness in directly quantifying relevant performance metrics for a given fixed-time control. We provide an iterative procedure to compute this periodic orbit. A periodic trajectory is iteratively updated for every link based on updates to a specific time instant when its queue length transitions from being zero to being positive. This update for a given link is based on the periodic trajectories computed in the previous iteration for upstream links. The resulting iterates are shown to converge uniformly monotonically to the desired periodic orbit.

The representation of periodic orbit in terms of the time instants when queue length transitions between being positive and zero, as is implicit in our computational procedure, is to be contrasted with harmonic approximation, e.g., in [8, 9]. While this approximation (using the principal harmonic) leads to tractable optimization formulations, such an approach can potentially face several challenges when employed for accurate performance evaluation: computing Fourier coefficients is not easy due to discontinuous dynamics; no bounds exist on approximation error for a given number of harmonics; and most importantly, because of discontinuity, including arbitrarily high number of harmonics may not give a zero approximation error due to the well-known Gibbs phenomenon. On the other hand, our proposed procedure computes the periodic orbit with arbitrary accuracy.

In summary, the contributions of the study are as follows. First, we provide a delay differential equation framework to directly simulate queue length dynamics under fixed-time or adaptive control, by establishing that it has a unique solution as long as the external inflow and capacity functions are piecewise constant. Second, under additional periodicity and stability condition, we adapt a recently proposed technique to establish existence of a globally attractive periodic orbit in our setting. Third, and most novel, we provide a procedure to compute this periodic orbit with arbitrary accuracy. Illustrative simulations, including comparison with steady-state queue lengths from a microscopic traffic simulator, are also included.

We emphasize again the novelty of our contributions with respect to [7]. As mentioned earlier, our most novel contribution is Algorithm 2 for computing steady-state periodic orbit. The traffic flow model in this study is motivated by the need to have additional flexibility in inter-link travel time parameters, which, also gives the flexibility to tradeoff accuracy with complexity. We also note some limitations of our model. Similar to [7], our model does not capture dependency of inter-link travel times on queue lengths, and it also does not incorporate spillbacks. The former can be addressed by letting $\delta_{ji}(x_i)$ be the inter-link travel time that depends on downstream queue length.

While extensions to adaptive control policies are under works, in Section 8, we report results on empirical (i.e., using VISSIM simulations) investigation of stability condition for the proportionally fair (PF) algorithm. While PF has its origins in stochastic networks, it has been adapted recently for the purpose of adaptive traffic signal control, e.g., see [4,10,11].

The outline of the report is as follows. Section 4 contains the proposed delay differential equation framework to simulate queue length dynamics. Section 5 provides the (non-iterative) framework to compute the periodic orbit for an isolated link. This forms the basis for an iterative procedure to compute periodic orbits for a network in Section 6 where we also establish uniform monotonic convergence of the iterates to the desired periodic orbit. Sections 7 and 8 present simulation results and concluding remarks are presented in Section 10. The proofs for most of the technical results are

collected in Section 9. The content of this report follows closely, for the most part, the companion paper [12].

We conclude this section by introducing key concepts and notations to be used throughout the report. \mathbb{R} , $\mathbb{R}_{\geq 0}$, $\mathbb{R}_{\geq 0}$ and $\mathbb{R}_{\leq 0}$ will stand for real, non-negative real, strictly positive real, non-positive real, and strictly negative real, respectively, and \mathbb{N} denotes the set of natural numbers. For $x \in \mathbb{R}$, we let $[x]^+ = \max\{x, 0\}$ denote the non-negative part of x. A function $f: X \subsetneq \mathbb{R} \to \mathbb{R}^n$ is called *piece-wise constant* if it has only finitely many pieces, i.e., X can be partitioned into a finite number of contiguous right-open sets over each of which f is constant. The road network topology is described by a directed multi-graph $\mathcal{G} = (\mathcal{V}, \mathcal{E})$ with no self-loops, where \mathcal{V} is the set of intersections and \mathcal{E} is the set of directed links.

4 The Setup for the Study

4.1 Traffic Flow Dynamics

The network state at time t is described by the vector of queue lengths, $x(t) \in \mathbb{R}_+^{\mathcal{E}}$ corresponding to the number of stationary vehicles, and the history of relevant past departures from the links, $\beta(t)$, which quantifies the number of vehicles traveling in between links. The quantity $\beta(t)$ shall be described formally soon. Let $c_i : \mathbb{R}_{\geq 0} \to \mathbb{R}_{\geq 0}$ and $\lambda_i : \mathbb{R}_{\geq 0} \to \mathbb{R}_{\geq 0}$ be saturated flow capacity and external inflow functions, respectively, for link $i \in \mathcal{E}$. Let the matrix $R \in \mathbb{R}_{\geq 0}^{\mathcal{E} \times \mathcal{E}}$ denote the routing of flow, e.g., R_{ji} denotes the fraction of flow departing link j that gets routed to link i. Naturally $R_{ji} = 0$ if link i is not immediately downstream to link j. We shall assume that R is sub-stochastic, i.e., all of its entries are non-negative, all the row sums are upper bounded by 1, and there is at least one row whose row sum is strictly less than one. We further assume the following on the connectivity of \mathcal{G} .

Assumption 1. (i) \mathcal{G} is weakly connected, i.e., for every $i, j \in \mathcal{E}$, there exists a directed path in \mathcal{E} from i to j, or from j to i.

(ii) For every i ∈ E, either the sum of entries of the i-th row in R is strictly less than one, or there exists a directed path from i to at least one link j such that the entries of the j-th row in R is strictly less than one.

Remark 1. The weak connectivity aspect of Assumption 1 is without loss of generality: if \mathcal{G} is not weakly connected, then our analysis applies to each connected component of \mathcal{G} , as long as each of these connected components satisfies (ii) in Assumption 1. Indeed, part (ii) of Assumption 1 implies that, for every vehicle arriving into the network, either it is possible for the vehicle to depart directly from the arrival link, or there exists a directed path to an another link from which the vehicle can depart the network. Formally, part (ii) of Assumption 1 implies that the spectral radius of R, and hence also of R^T , is strictly less than one. In particular, this guarantees that $I - R^T$ is invertible.

We now describe a model for traffic flow dynamics. The queue length dynamics is described by a standard mass balance equation: for $t \ge 0$,

$$\dot{x}_i(t) = \lambda_i(t) + \sum_{j \in \mathcal{E}} R_{ji} z_j (t - \delta_{ji}) - z_i(x(t), t), \qquad i \in \mathcal{E}$$
(1)

where $z_i(x(t),t)$ denotes the outflow from link i at time t. In (2a), $\delta_{ji} \geq 0$ is the model parameter

corresponding to travel time from link j to i^1 , and $z_i(t - \delta_{ji})$ is a concise notation for $z_i(x(t - \delta_{ji}), t - \delta_{ji})$.

Remark 2. We emphasize that, since the dependency of inter-link travel times on queue length is not explicitly modeled, strictly speaking, δ_{ji} are to be interpreted as model parameters inspired by interlink travel times, rather than being actual inter-link travel times. We shall assume this distinction to be implicit in this report, and shall not point it out explicitly at all times. In accordance with δ_{ji} being simply model parameter, we allow it to be ignored, i.e., set to be zero, on some or all links. An advantage afforded by the flexibility to ignore δ_{ji} in our model is described in Remark 3.

It would be convenient to rewrite the queue length dynamics as: for $t \geq 0$,

$$\dot{x}_i(t) = \tilde{\lambda}_i(t) + \sum_{j \in \mathcal{E}_i} R_{ji} z_j(x(t), t) - z_i(x(t), t), \qquad i \in \mathcal{E}$$
(2a)

where

$$\tilde{\lambda}_i(t) := \lambda_i(t) + \sum_{j \in \mathcal{E} \setminus \mathcal{E}_i} R_{ji} z_j(t - \delta_{ji}), \quad i \in \mathcal{E}$$
(3)

is the net inflow to link i due to external arrivals and arrivals due to vehicles from upstream which were traveling until t, and

$$\mathcal{E}_i := \{ j \in \mathcal{E} \mid R_{ji} > 0 \quad \& \quad \delta_{ji} = 0 \}$$

$$\tag{4}$$

is the set of links upstream of i for which $\delta_{ji}=0$ is a resonable approximation. Let $\bar{\delta}_j:=\max\{\delta_{ji}:i\in\mathcal{E},\,R_{ji}>0\}$ be the maximum among all travel time parameters from link j to its downstream links. We let

$$\beta(t) := \{z_j(s) : s \in [t - \bar{\delta}_j, t)\}_{j \in \mathcal{E}}$$
(2b)

be the history of relevant past departures², and $\|\beta(t)\|_1 := \sum_{i \in \mathcal{E}} \sum_{j \in \mathcal{E}} R_{ji} \int_{t-\delta_{ji}}^t z_j(s) ds$ be the number of vehicles traveling in between links at time t.³ Finally, let $x(t) := \{x_i(t)\}_{i \in \mathcal{E}}$, $z(x(t),t) \equiv z(t) := \{z_i(x(t),t)\}_{i \in \mathcal{E}}$, $\lambda(t) := \{\lambda_i(t)\}_{i \in \mathcal{E}}$, and $c(t) := \{c_i(t)\}_{i \in \mathcal{E}}$ denote the collection of corresponding quantities over all links. (2a)-(2b) collectively describe the evolution of $(x(t),\beta(t))$ starting from initial condition $(x(0),\beta(0))$. We propose link outflows z(x(t),t) for $t \geq 0$ be obtained as solution to the following linear program:

maximize
$$z_{i} \in \mathbb{R}^{\mathcal{E}}$$
 subject to
$$z_{i} \leq c_{i}(t), \quad i \in \mathcal{E}$$

$$z_{i} \leq \tilde{\lambda}_{i}(t) + \sum_{j \in \mathcal{E}_{i}} R_{ji}z_{j}, \quad \text{if } i \in \mathcal{I}(x)$$
 (2c)

where

$$\mathcal{I}(x) := \{ i \in \mathcal{E} \mid x_i = 0 \}$$

is the set of links with no stationary vehicles. (2c) computes the maximum cumulative outflow in the network, subject to two constraints. The first one imposes link-wise capacity constraint, and

¹Specifically, this is the time to travel from the head of queue on link j to the tail of queue on link i. This is to be distinguished from *total* travel time, which is the sum of inter-link travel times and the time spent waiting in the queues en route.

²If $\bar{\delta}_i = 0$ for some link j, then the departure history from such a link is not included in $\beta(t)$.

³It is easy to verify that this definition of $\|\beta(t)\|_1$ satisfies all the properties of a norm.

the second one imposes the constraint that, for a link with zero queue length, its outflow is no greater than its inflow. The second constraint is to ensure non-negativity of queue lengths. The well-posedness of our proposed method for computing link outflows, i.e., uniqueness of solution to (2c) is established in the next section. Thereafter, we establish existence and uniqueness of the solution to our traffic flow model in (2a)-(2b)-(2c), which we shall collectively refer to as (2).

In order to present our results on existence and uniqueness concisely, we introduce a couple of more notations. Let $\bar{\delta} := \max_{(j,i) \in \mathcal{E} \times \mathcal{E}: R_{ji} > 0} \delta_{ji}$ and $\underline{\delta} := \min_{(j,i) \in \mathcal{E} \times \mathcal{E}: R_{ji} > 0} \delta_{ji}$ be the, respectively, maximum and minimum among all inter-link travel time parameters.

Remark 3. In Remark 2, we emphasize that our model allows the inter-link travel time parameters δ_{ji} to be zero. Since a solution to (2) is obtained by concatenating its solutions over intervals of length $\underline{\delta}$, the complexity for obtaining solution increases with decreasing $\underline{\delta}$. In our model, we can mitigate potentially huge complexity due to small $\underline{\delta}$ by ignoring δ_{ji} with small values, so that the complexity is then related to the minimum of the remaining δ_{ji} . Since the model in [7] does not allow $\delta_{ji} = 0$, it does not offer such a flexibility.

4.2 Existence of Solution to (2a)

The proof of the next result is provided in Section 9.

Proposition 1. Given $(x(t), \beta(t))$, $\lambda(t)$, and c(t), (2c) has a unique solution. Moreover, the optimal solution satisfies

$$z_{i}(x,t) = \begin{cases} c_{i}(t) & i \in \mathcal{E} \setminus \mathcal{I}(x) \\ \min \left\{ c_{i}(t), \tilde{\lambda}_{i}(t) + \sum_{j \in \mathcal{E}_{i}} R_{ji} z_{j}(x,t) \right\} & i \in \mathcal{I}(x) \end{cases}$$
 (5)

Proposition 1 implies that z(x(t),t) in (1), or equivalently in (2) and (3), is well-defined. With regards to (5), indeed for $i \in \mathcal{I}(x)$, $z_i(x,t) = \tilde{\lambda}_i(t) + \sum_{j \in \mathcal{E}_i} R_{ji}z_j(x,t)$, except possibly at time instants when there is a change in $\mathcal{I}(x)$. It is rather straightforward to see that (2) admits a unique solution in between such changes. The frequency of such changes in general depends on $\lambda(t)$, c(t), and the initial condition $\beta(0)$. We bound the frequency of changes, and thereby establish existence and uniqueness of the solution to (2) for all $t \geq 0$, under the following practical assumption.

Assumption 2. $\{\lambda_i : [0,T] \to \mathbb{R}^{\mathcal{E}}_{\geq 0}\}_{i \in \mathcal{E}}, \{c_i : [0,T] \to \mathbb{R}^{\mathcal{E}}_{\geq 0}\}_{i \in \mathcal{E}}, \text{ and } \{z_i : [-\bar{\delta},0] \to \mathbb{R}^{\mathcal{E}}_{\geq 0}\}_{i \in \mathcal{E}} \text{ are all piece-wise constant.}$

The proof of the next result is provided in Section 9.

Proposition 2. Let $\lambda(t)$, c(t) and the initial condition $(x(0), \beta(0))$ satisfy Assumption 2. Then, there exists a unique solution $(x(t), \beta(t)) \geq 0$ for all $t \geq 0$, to (2).

- **Remark 4.** 1. Unlike [7], existence of a unique solution to (2) does not require $\underline{\delta}$ to be strictly greater than zero. However, this comes at the expense of piecewise constant assumption.
 - 2. Assumption 2 is practically justified because a common model for a capacity function is such that it is equal to the saturated capacity during the green phase and zero otherwise, and external inflows, as well as past departures before t=0 can be modeled as a sequence of rectangular pulses modeling vehicle platoons.

3. Proposition 2 holds true also when the capacity function is state-dependent (referred to as adaptive traffic signal control), but piecewise constant. For example, let the capacity function $c_i(t)$ be equal to c_i^{max} if $t \in [\theta_i, \theta_i + g_i(0)] \cup [T + \theta_i, T + \theta_i + g_i(1)] \cup \ldots$, and equal to zero otherwise, where $\theta_i \in [0, T]$ is the offset, and $\{g_i(0), g_i(1), \ldots\}$ is a sequence of green times. Such green times can be determined as a function of queue lengths. One such simple proportional rule, when the capacity functions for all the incoming links at every intersection are mutually exclusive, is:

$$g_i(k) = \frac{\|x_i(k-1:k)\|_1}{\sum_i \|x_i(k-1:k)\|_1}, \qquad k = 1, 2, \dots$$

The summation in the denominator is over all links incoming to the intersection to which i is incident, and $||x_i(k-1:k)||_1 := \int_{(k-1)T}^{kT} x_i(t) dt$ is proportional to the average queue length during the k-th cycle on link i.

4.3 Periodic Solution

It is straightforward to see that the solution to (2) can be equivalently described in terms of (x(t), z(t)). Therefore, we shall use $(x(t), \beta(t))$ and (x(t), z(t)) interchangeably to refer to the solution to (2). We now develop a result analogous to the one in [7] on the existence of a globally attractive periodic orbit $(x^*(t), z^*(t))$, under the following periodicity assumption.

Assumption 3. The external inflow functions $\{\lambda_i(t)\}_{i\in\mathcal{E}}$ and capacity functions $\{c_i(t)\}_{i\in\mathcal{E}}$ are all periodic with the same period T>0.⁴

Let

$$\bar{\lambda}_i := \frac{1}{T} \int_0^T \lambda_i(t) dt, \qquad \bar{c}_i := \frac{1}{T} \int_0^T c_i(t) dt, \qquad i \in \mathcal{E}$$
 (6)

be the external inflow and capacity functions averaged over one period. Let $\bar{c} = \{\bar{c}_i : i \in \mathcal{E}\}$ and $\bar{\lambda} = \{\bar{\lambda}_i : i \in \mathcal{E}\}$ denote the collection of external inflow and capacity functions, respectively, for all links. The following stability condition will be one of the sufficient conditions for establishing periodicity of (x(t), z(t)) at steady state.

Definition 1 (Stability Condition). There exists $\epsilon > 0$ such that $[I - R^T]\bar{c} > \bar{\lambda} + \epsilon \mathbf{1}$.

The proof of the following theorem is provided in Section 9.

Theorem 1. Let $\lambda(t)$, c(t) and the initial condition $(x(0), \beta(0))$ satisfy Assumptions 2 and 3, and the stability condition in Definition 1. Then, there exists a unique periodic state trajectory (x^*, z^*) with period T for (2), to which every trajectory converges.

4.4 Problem Statement

While one can use (2) to obtain the steady state (x^*, z^*) by direct simulations, in this study, our objective is to develop an alternate framework to obtain (x^*, z^*) .

⁴As noted in [7], requiring the period to be the same is without loss of generality.

5 Steady State Computation for an Isolated Link

Let $y_i(t)$ be the cumulative inflow into link $i \in \mathcal{E}$. Referring to (2a), this quantity is given by $y_i(t) := \lambda_i(t) + \sum_{j \in \mathcal{E}} R_{ji} z_j(t - \delta_{ji})$. For an isolated link $i, y_i(t) = \lambda_i(t)$. It is easy to see that $x_i^*(t) \equiv 0$ if $y_i(t) \leq c_i(t)$ for all $t \in [0, T)$. In order to avoid such trivialities, we assume that the set $\{t \in [0, T) \mid y_i(t) > c_i(t)\}$ has non-zero measure. The key in our approach is a procedure to easily compute $x_i^*(s)$ for some $s \in [0, T)$. Thereafter, $x_i^*(t)$ for all $t \in [0, T)$ can be easily obtained by simulating (2) over a time interval of length T. The natural candidates for such a $s \in [0, T)$ are the time instants when the queue length x_i^* transitions between zero and positive values. We now provide a detailed procedure to compute such a transition point. We implicitly assume throughout this and the next section that Assumption 2 and the stability condition in Definition 1 holds true.

Definition 2 (Transition Points). Let $\{\alpha_i^1, \ldots, \alpha_i^L\}$ be the time instants in [0, T) when x_i^* transitions from being zero to being positive.

Figure 1 illustrates the transition points for a sample scenario.

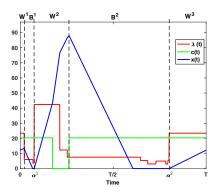


Figure 1: Illustration of transition points, and negative/positive sets. In this case, $M^w=3$ and $M^b=2$. Subscript i is not shown for brevity.

Remark 5. (i) Under the stability condition in Definition 1, $L \ge 1$, as also noted in [7, Theorem 2].

- (ii) For a given $y_i(t)$ and $c_i(t)$, Theorem 1 implies uniqueness of the resulting (x_i^*, z_i^*) , and hence of $\{\alpha_i^1, \ldots, \alpha_i^L\}$.
- (iii) As noted earlier, the knowledge of $x_i^*(s)$ at any single time instant $s \in [0,T)$ is sufficient to determine $x_i^*(t)$ over the entire period [0,T). Indeed, $x^*(s) = 0$ if $s \in \{\alpha_i^1, \ldots, \alpha_i^L\}$. By construction such a x_i^* corresponds to a periodic orbit for (2). Once x_i^* is computed, inspired by Proposition 1 and remarks immediately following it, let z_i^* be given by:

$$z_i^*(t) = \begin{cases} y_i(t) & x_i^*(t) = 0\\ c_i(t) & x_i^*(t) > 0 \end{cases}$$
 (7)

Periodicity of x_i^* , $y_i(t)$ and $c_i(t)$ imply that $z_i^*(t)$ in (7) is periodic, i.e., (x^*, z^*) is a periodic orbit. The uniqueness result in Theorem 1 implies that this is indeed the desired object to be computed.

The time instant s referenced in Remark 5 (iii), for whose computation we now provide a procedure, is α_i^L . We need the notion of negative and positive sets, defined next.

Definition 3 (Negative and Positive Sets). Let $\{B_i^1, \ldots, B_i^{M_i^b}\}$ be contiguous subsets of [0, T) of non-zero size in which $y_i(t) < c_i(t)$, and let $\{W_i^1, \ldots, W_i^{M_i^w}\}$ be contiguous subsets of [0, T) of non-zero size in which $y_i(t) > c_i(t)$.

- **Remark 6.** (i) Since the set $\{t \in [0,T) \mid y_i(t) > c_i(t)\}$ is assumed to have non-zero measure, under the stability condition in Definition 1, we have $M_i^b \ge 1$ and $M_i^w \ge 1$.
- (ii) The sets $\{B_i^1, \ldots, B_i^{M_i^b}\}$ and $\{W_i^1, \ldots, W_i^{M_i^w}\}$ do not necessarily form a partition of [0, T). Specifically, they exclude sets where $y_i(t) = c_i(t)$.

Illustration of negative and positive sets are included in Figure 1. In preparation for the next result, let $\overline{B}_i^k = [\underline{b}_i^k, \overline{b}_i^k]$, $k \in \{1, \dots, M_i^b\}$ and $\overline{W}_i^k = [\underline{w}_i^k, \overline{w}_i^k]$, $k \in \{1, \dots, M_i^w\}$ be closures of B_i^k and W_i^k , respectively.

Proposition 3. Consider a link i with inflow function $y_i(t)$ and capacity function $c_i(t)$, both periodic with period T. Let the transition points and positive/negative sets be given by Definitions 2 and 3 respectively. Then, there exists a strictly increasing $q_{\alpha}: \{1, \ldots, L\} \to \{1, \ldots, M_i^w\}$ such that $\alpha_i^{\ell} = \underline{w}_i^{q_{\alpha}(\ell)}$ for all $\ell \in \{1, \ldots, L\}$.

Proof. We drop the subscript i for brevity in notation. The strictly increasing property of q_{α} , if it exists, is straightforward; we provide a proof for existence. For a given $\ell \in \{1, \ldots, L-1\}$, we let $\gamma^{\ell} \in (\alpha^{\ell}, \alpha^{\ell+1})$ denote the time instant in between α^{ℓ} and $\alpha^{\ell+1}$ when the queue length transitions from being positive to being zero. Similarly, we let $\gamma^{L} \in (\alpha^{L}, T)$ be the time instant in between α^{L} and T when the queue length transitions from being positive to zero if it exists, or else we let $\gamma^{L} = T$. We also let $\gamma^{0} \in (0, \alpha^{1})$ be the time instant in between 0 and α^{1} when the queue length transitions from being positive to zero if it exists, or else we let $\gamma^{0} = 0$.

Assume, by contradiction, that there exists $\ell \in \{1, \dots, L\}$ such that $\alpha^{\ell} \notin \{\underline{w}^1, \dots, \underline{w}^{M^w}\}$. Let

$$a_1 := \max \left\{ a \in \{1, \dots, M^w\} \mid \underline{w}^a < \alpha^\ell \right\}$$

if it exists, and is equal to zero otherwise. Similarly, let $a_2 := \max \{ a \in \{1, \dots, M^b\} \mid \underline{b}^a \leq \alpha^\ell \}$, if it exists, and is equal to zero otherwise. Since a_1 and a_2 can not both be equal to zero, we have $a_1 \neq a_2$. Therefore, consider the following cases, where we use the convention that $\underline{w}^0 = 0 = \underline{b}^0$:

- 1. $\underline{w}^{a_1} < \underline{b}^{a_2}$: From the definition of a_1 , we have (i) $\alpha^{\ell} \in [\underline{b}^{a_2}, \underline{w}^{a_1+1})$ if $a_1 < M^w$, or (ii) $\alpha^{\ell} \in [\underline{b}^{a_2}, T]$ otherwise. In case (i), $\exists \epsilon > 0$ such that $\alpha^{\ell} + \epsilon < \min\{\underline{w}^{a_1+1}, \gamma^{\ell}\}$, implying $y(t) z(t) = y(t) c(t) \le 0$ for all $t \in [\alpha^{\ell}, \alpha^{\ell} + \epsilon]$. Similar argument holds true for case (ii). Therefore, $x(\alpha^{\ell} + \epsilon) = x(\alpha^{\ell}) + \int_{\alpha^{\ell}}^{\alpha^{\ell} + \epsilon} (y(t) c(t)) dt \le x(\alpha^{\ell}) = 0$ which is in contradiction to $x(\alpha^{\ell} + \epsilon) > 0$, since $\alpha^{\ell} + \epsilon \in (\alpha^{\ell}, \gamma^{\ell})$.
- 2. $\underline{b}^{a_2} < \underline{w}^{a_1}$: The definitions of a_1 and a_2 imply that $\alpha^{\ell} \in (\underline{w}^{a_1}, \overline{w}^{a_1}]$. Therefore, $\exists \epsilon > 0$ such that $\alpha^{\ell} \epsilon > \max\{\underline{w}^{a_1}, \gamma^{\ell-1}\}$, which implies that y(t) > c(t) for all $t \in [\alpha^{\ell} \epsilon, \alpha^{\ell}]$. Therefore, $x(\alpha^{\ell}) = x(\alpha^{\ell} \epsilon) + \int_{\alpha^{\ell} \epsilon}^{\alpha^{\ell}} (y(t) z(t)) dt = \int_{\alpha^{\ell} \epsilon}^{\alpha^{\ell}} (y(t) z(t)) dt > \int_{\alpha^{\ell} \epsilon}^{\alpha^{\ell}} (c(t) z(t)) dt \geq 0$, which contradicts $x(\alpha^{\ell}) = 0$.

This establishes the proposition.

Proposition 3 narrows down our search for α_i^L . We now sharpen this result to the point where it readily yields α_i^L . In prepartion for this result, we need a few more definitions. For $s_1, s_2 \in [0, T]$, let

$$C_i(s_1, s_2) := \int_{s_1}^{s_2} c_i(t) dt, \qquad Y_i(s_1, s_2) := \int_{s_1}^{s_2} y_i(t) dt$$

Let $\mathcal{W}_i^{\alpha} := \{\underline{w}_i^{r_1}, \dots, \underline{w}_i^{r_m}\}$ be such that $r_1 = 1$, and, for $j \in \{2, \dots, m\}$,

$$r_{j} = \operatorname{argmin} \left\{ ind \in \{r_{j-1} + 1, \dots, M_{i}^{w}\} \mid \exists p \in \{1, \dots, M_{i}^{b}\} \text{ s.t. } \bar{b}_{i}^{p} \in [\underline{w}_{i}^{ind-1}, \underline{w}_{i}^{ind}] \quad \&$$

$$Y_{i}(\underline{w}_{i}^{r_{j-1}}, \bar{b}_{i}^{p}) \leq C_{i}(\underline{w}_{i}^{r_{j-1}}, \bar{b}_{i}^{p}) \text{ if } \bar{b}_{i}^{p} < \underline{w}_{i}^{ind}, \text{ or } Y_{i}(\underline{w}_{i}^{r_{j-1}}, \bar{b}_{i}^{p}) < C_{i}(\underline{w}_{i}^{r_{j-1}}, \bar{b}_{i}^{p}) \text{ if } \bar{b}_{i}^{p} = \underline{w}_{i}^{ind} \right\}$$
(8)

where m is implicitly defined by the value of r_j where the set over which argmin is taken in (8) is empty. In words, (8) implies that, for $j=2,\ldots,m,$ r_j is the index of the next positive set before which there exists a negative set over which the solution to (2), assuming $x(\underline{w}_i^{r_j-1})=0$, hits zero. The "or" in the second line of (8) is to ensure that the time instant when the trajectory hits zero does not coincide with \underline{w}^{ind} , which is a candidate for α_i^{ℓ} for some $\ell \in \{1,\ldots,L\}$ (cf. Proposition 4). See Figure 2 for an illustration.

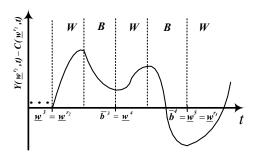


Figure 2: Illustration of the procedure in (8) to compute W_i^{α} . Specifically, the figure illustrates how (8) determines \underline{w}^{r_3} to be equal to \underline{w}^5 , given $\underline{w}^{r_2} = \underline{w}^3$. Subscript i is not shown for brevity.

Clearly, $W_i^{\alpha} \subseteq \{\underline{w}_i^1, \dots, \underline{w}_i^{M_i^w}\}$, which from Proposition 3 is known to contain $\{\alpha_i^1, \dots, \alpha_i^L\}$. The next result shows that in fact the last L entries of W_i^{α} correspond to $\{\alpha_i^1, \dots, \alpha_i^L\}$.

Proposition 4. Consider a link i with inflow function $y_i(t)$ and capacity function $c_i(t)$, both periodic with period T, and the corresponding set W_i^{α} defined via (8). Then $\{\alpha_i^1, \ldots, \alpha_i^L\} \subseteq W_i^{\alpha}$, and, in particular,

$$\alpha_i^{\ell} = \underline{w}_i^{r_m + \ell - L}, \qquad \ell \in \{1, \dots, L\}$$

$$(9)$$

Proof. We drop subscript i for brevity in notation. Assume that there exists a $\ell \in \{1,\dots,L\}$ such that $\alpha^\ell = \underline{w}^{q_\alpha(\ell)} \notin \{\underline{w}^{r_1},\dots,\underline{w}^{r_m}\}$. let \hat{w} be the largest element in $\{\underline{w}^{r_1},\dots,\underline{w}^{r_m}\}$ such that $\hat{w} < \alpha^\ell$. Since $r_1 = 1$ (by definition), taking into account Proposition 3, $\hat{w} \ge \underline{w}^{r_1}$ is well-defined. Recall the definition of $\gamma^{\ell-1} \in (\alpha^{\ell-1},\alpha^\ell)$ from the proof of Proposition 3, and in particular that α^ℓ is the \underline{w}^k immediately after $\gamma^{\ell-1}$. If $\gamma^{\ell-1} < \hat{w}$, then $\alpha^\ell \le \hat{w}$, giving a contradiction. Therefore, $\hat{w} < \gamma^{\ell-1} < \alpha^\ell$. It is easy to see that $\gamma^{\ell-1} \in (\underline{b}^\zeta, \bar{b}^\zeta)$ for some $\zeta \in \{1,\dots,M^b\}$. Therefore, $x(\hat{w}) + Y(\hat{w}, \bar{b}^\zeta) - C(\hat{w}, \bar{b}^\zeta) = x(\hat{w}) + Y(\hat{w}, \gamma^{\ell-1}) - C(\hat{w}, \gamma^{\ell-1}) + Y(\gamma^{\ell-1}, \bar{b}^\zeta) - C(\gamma^{\ell-1}, \bar{b}^\zeta) = Y(\gamma^{\ell-1}, \bar{b}^\zeta) - C(\gamma^{\ell-1}, \bar{b}^\zeta) \le 0$. This in turn would give $Y(\hat{w}, \bar{b}^\zeta) - C(\hat{w}, \bar{b}^\zeta) \le -x(\hat{w}) \le 0$. However,

⁵In order to minimize technicalities, we only cover the first case separated by "or" in (8); when the second case holds, we would have $\gamma^{\ell-1} \in (\underline{b}^{\zeta}, \bar{b}^{\zeta})$ giving strict inequality.

referring to (8), this would imply $q_{\alpha}(\ell) \in \{r_1, \dots, r_m\}$, giving a contradiction. This proves the first claim in the proposition.

In order to prove (9), observe that if $\alpha^{\ell} = \underline{w}^{r_j}$ for some $\ell \in \{1, \dots, L-1\}$, then (8) implies $\alpha^{\ell+1} = \underline{w}^{r_{j+1}}$. If we assume that $q_{\alpha}(L) = r_{m_1}$ with $m_1 < m$, then (8) implies that $\underline{w}^{r_{m_1+1}} > \alpha^L$ is a point where the queue length transitions from being zero to being positive, giving a contradiction. Therefore, $\alpha^L = w^{r_m}$.

Since L is not known, (9) can not be used to compute all α_i^{ℓ} , $\ell \in \{1, ..., L\}$. However, (9) readily gives

$$\alpha_i^L = \underline{w}_i^{r_m} \tag{10}$$

from which $x^*(t)$, $t \in [0, T]$, can then be computed as explained in Remark 5 (iii). In order to execute this last step, it is more convenient to use:

$$x_i^*(0) = \left[Y_i(\alpha_i^L, T) - C_i(\alpha_i^L, T) \right]^+ \tag{11}$$

which is obtained by integrating (2) from α_i^L to T, and recalling (8) for the definition of r_m . The entire procedure is summarized in Algorithm 1.

```
Algorithm 1: Computation of (x_i^*, z_i^*) for isolated link i
```

```
input: T- periodic inflow function \lambda_i(t) and periodic capacity function c_i(t) initialization: y_i(t) = \lambda_i(t), t \in [0, T]; compute \alpha_i^L from (10) and x_i^*(0) from (11); compute x_i^*(t), t \in [0, T], by simulation of (2) with initial condition x_i^*(0); compute z_i^*(t), t \in [0, T], from (7);
```

Let the relationship between (x_i^*, z_i^*) and (y_i, c_i) , as determined by Algorithm 1, be denoted by $x_i^* = \mathcal{F}_x(y_i, c_i)$ and $z_i^* = \mathcal{F}_z(y_i, c_i)$ respectively. These notations will be used in extending the procedure to compute steady state for the network.

6 Steady State Computation For a Network

Algorithm 2 formally describes the steps to compute steady-state for a general network. The number of iterations in the while loop in Algorithm 2 is determined by a termination criterion. While one could explicitly specify the number of iterations for termination criterion, a better criterion can be formulated as follows. For $i \in \mathcal{E}$, let $\bar{z}_i^* := \frac{1}{T} \int_0^T z_i^*(t)$ be the average outflow from link i at steady-state. Integrating (2) over [0,T] at steady state, we get that $0 = \bar{\lambda} = R^T \bar{z}^* - \bar{z}^*$, where we use notation from (6). This then gives $\bar{z}^* = (I - R^T)^{-1} \bar{\lambda}$ (cf. Remark 1 for invertibility of $I - R^T$). Therefore, considering monotonicity of the iterates $z^{(k)}$ of Algorithm 2 as established in Proposition 5, and letting $\bar{z}_i^{(k)} := \frac{1}{T} \int_0^T z_i^{(k)}(t) \, dt$, a termination criterion could be $\max_{i \in \mathcal{E}} \left(\bar{z}_i^* - \bar{z}_i^k\right) \leq \epsilon$, for a specified $\epsilon > 0$.

Proposition 5. Consider a network with T-periodic external inflows $\lambda(t)$ and T-periodic capacity functions c(t). The link outflows computed by Algorithm 2 satisfy the following for all $k: z^{(k+1)}(t) \geq z^{(k)}(t)$ and $x^{(k+1)}(t) \geq x^{(k)}(t)$ for all $t \in [0,T]$.

Algorithm 2: Computation of $(x_i^*, z_i^*), i \in \mathcal{E}$

```
input: periodic inflow functions \lambda_i(t) and periodic capacity functions c_i(t), i \in \mathcal{E} initialization: k = 1; y_i^{(1)}(t) = \lambda_i(t), t \in [0, T], for all i \in \mathcal{E}; while termination criterion is not met do

for all i \in \mathcal{E}:

compute x_i^{(k)} = \mathcal{F}_x(y_i^{(k)}, c_i) and z_i^{(k)} = \mathcal{F}_z(y_i^{(k)}, c_i) from Algorithm 1;

compute y_i^{k+1}(t) = \lambda_i(t) + \sum_{j \in \mathcal{E}} R_{ji} z_i^{(k)}(t - \delta_{ji}), i \in \mathcal{E};

k = k + 1;
```

Proof. We prove by induction. Algorithm 2 implies that, for all $i \in \mathcal{E}$, $y_i^{(2)}(t) = \lambda_i(t) + \sum_j R_{ji} z_j^{(1)}(t - \delta_{ji}) \ge \lambda_i(t) = y_i^{(1)}(t)$. Therefore, Corollary 1 (in Section 9.4) implies that $x^{(2)}(t) \ge x^{(1)}(t)$ and $z^{(2)}(t) \ge z^{(1)}(t)$, and hence $z^{(2)}(t - \delta) \ge z^{(1)}(t - \delta)$ for all $i \in \mathcal{E}$, $t \in [0, T]$, $\delta \ge 0$.

Assume that $z^{(k)}(t - \delta) \ge z^{(k-1)}(t - \delta)$ for all $k = 2, \ldots, \bar{k}$. Since $y_i^{(\bar{k}+1)}(t) = \lambda_i(t) + \sum_i R_{ji} z_i^{(\bar{k})}(t - \delta)$

Assume that
$$z^{(k)}(t-\delta) \geq z^{(k-1)}(t-\delta)$$
 for all $k=2,\ldots,k$. Since $y_i^{(k+1)}(t) = \lambda_i(t) + \sum_j R_{ji} z_j^{(k)}(t-\delta_{ji}) \geq \lambda_i(t) + \sum_j R_{ji} z_j^{(\bar{k}-1)}(t-\delta_{ji}) = y_i^{(\bar{k})}(t)$, Corollary 1 implies that $x_i^{(\bar{k}+1)}(t) \geq x_i^{(\bar{k})}(t)$ and $z_i^{(\bar{k}+1)}(t-\delta) \geq z_i^{(\bar{k})}(t-\delta)$ for all $i \in \mathcal{E}$, $t \in [0,T]$, $\delta \geq 0$.

 $z_i^{(k)}(t) \leq c_i(t)$ for all k. An upper bound on $x^{(k)}$ can be shown along similar lines as Lemma 3 (in Section 9.3). Combining this with monotonicity from Proposition 5 implies that $(x^{(k)}, z^{(k)})$ converges to (\hat{x}, \hat{z}) . Periodicity of $(x^{(k)}, z^{(k)})$ for every k implies periodicity of (\hat{x}, \hat{z}) . It is easy to see from the construction of Algorithm 2 that, for every iteration k: $\dot{x}_i^{(k)}(t) = \lambda_i(t) + \sum_{j \in \mathcal{E}} R_{ji} z_j^{(k-1)}(t - \delta_{ji}) - z_i^{(k)}(t)$ for all $i \in \mathcal{E}$. Therefore, for any $t \geq 0$:

$$0 = x_i^{(k)}(t+T) - x_i^{(k)}(t) = \int_t^{t+T} \left(\lambda_i(s) + \sum_{j \in \mathcal{E}} R_{ji} z_j^{(k-1)}(s - \delta_{ji}) - z_i^{(k)}(s) \right) ds, \qquad i \in \mathcal{E}$$

where the first equality follows from periodicity of $x^{(k)}$ by construction. Therefore, taking the limit as $k \to +\infty$, we get that, for all $t \ge 0$:

$$0 = \hat{x}_i(t+T) - \hat{x}_i(t) = \int_t^{t+T} \left(\lambda_i(s) + \sum_{j \in \mathcal{E}} R_{ji} \hat{z}_j(s - \delta_{ji}) - \hat{z}_i(s) \right) ds, \qquad i \in \mathcal{E}$$

This implies that (\hat{x}, \hat{z}) is a periodic orbit for (2a). The uniqueness result in Theorem 1 then implies that it is indeed the object to be computed.

Remark 7. Algorithm 2 naturally lends itself to a distributed implementation: during an iteration, all the links independently update their respective $(x_i^{(k)}, z_i^{(k)})$, and at the end of the iteration, each link transmits its updated $z_i^{(k)}$ to its immediately downstream links.

7 Simulations

In this section, we report simulation results in two parts. In Section 7.1, we illustrate consistency between steady-state computations from Algorithm 2 and the steady-state obtained from direct

simulations in MATLAB, on a synthetic network. In Section 7.2, we report comparison between steady-state computations from Algorithm 2 with the output from PTV VISSIM, a well-known microscopic traffic simulator, for a sub-network in downtown Los Angeles.

7.1 MATLAB simulations

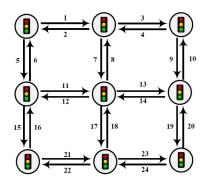


Figure 3: Graph topology of the network used in the simulations.

The graph topology of the network used for simulations is shown in Figure 3. All intersections have common cycle time of T=20. The external inflows are constant $\lambda_i(t) \equiv \lambda_i$, $i \in \mathcal{E}$, and the values are provided in Table 1. The capacity functions are of the form: $c_i(t) = c_i^{\max}$ if $t \in [\theta_i, \theta_i + g_i]$ and zero otherwise. The values of c_i^{\max} , θ_i and g_i , which can be interpreted as saturation capacity, offset and green split are given in Table 2.

Link ID (i)	1	2	3	4	5	6	7	8	9	10	11	12
λ_i	1.70	2.27	4.35	3.11	9.23	4.30	1.84	9.04	9.79	4.38	1.11	2.58
Link ID (i)	13	14	15	16	17	18	19	20	21	22	23	24
λ_i	4.08	5.94	2.62	6.02	7.11	2.21	1.17	2.96	3.18	4.24	5.07	0.85

Table 1: External inflow values.

Link ID (i)	1	2	3	4	5	6	7	8	9	10	11	12
c_i^{max}	47.81	20.34	147.74	212.15	363.33	1192.03	362.82	67.30	706.05	69.93	142.51	114.89
θ_i	16.02	5.24	0.58	1.49	18.57	3.47	14.60	5.05	9.77	7.01	15.88	4.72
g_i	5.47	18.22	6.42	3.56	6.15	1.77	1.27	10.96	1.78	13.57	8.14	8.92
Link ID (i)	13	14	15	16	17	18	19	20	21	22	23	24
c_i^{max}	48.06	154.75	134.76	279.76	98.60	131.25	94.35	98.10	398.25	94.87	107.44	176.15
θ_i	11.56	4.02	11.57	13.65	4.74	9.45	9.17	2.09	15.94	19.69	17.20	18.05
g_i	10.53	5.43	8.12	4.92	11.19	5.15	8.02	7.67	2.11	11.87	11.97	6.68

Table 2: Parameters of link capacity functions.

These values of $\lambda(t)$ and c(t) satisfy the stability condition in Definition 1. The routing matrix

is chosen to be:

While the entries of R are chosen arbitrarily, the sum of entries on each row is 0.9 < 1. This combined with the fact that the network shown in Figure 3 is weakly connected, Assumption 1 is satisfied. The inter-link travel time parameters are all approximated as zero, i.e., $\bar{\delta} = 0$.

Figure 4 shows the root mean squared error (RMSE) between the (x^*, z^*) obtained by direct simulation of (2), with initial condition $x_i(0) = 10$ for all $i \in \mathcal{E}$, over a sufficiently long time horizon, and the output $(x^{(k)}, z^{(k)})$ of Algorithm 2 during various iterations. The RMSE between $x_i^{(k)}$ and x_i^* is defined as $\sqrt{\frac{\int_{t=0}^T (x_i^{(k)}(t) - x_i^*(t))^2 dt}{T}}$. The RMSE between $z_i^{(k)}$ and z_i^* is defined similarly. The monotonically decreasing RMSE in Figure 4 (a) and (b) illustrates the monotonic convergence of the iterates of Algorithm 2 to the desired periodic orbit (x^*, z^*) . Figure 4 (c) illustrates uniform monotone convergence of $x_i^{(k)}$ to x_i^* , as stated in Proposition 5, for a sample link.

7.2 VISSIM simulations

In this section, we report comparison between steady-state computations from Algorithm 2 with the output from PTV VISSIM for the downtown Los Angeles sub-network shown in Figure 5.

All the intersections have common cycle time of T=90 second. Referring to the notations in Section 4, the values of offsets and green times for various capacity functions were obtained from Los Angeles Department of Transportation (LADOT) signal timing sheets, and are reported in Table 3.

The values of saturated flow capacities, denoted as c^{\max} in Table 3, are based on the values commonly reported in the literature, e.g., [13]: 1800 vehicle/hour/lane for through movement, 1600 vehicle/hour/lane for right-turn and left-turn movements, 1200 vehicle/hour/lane for lanes that are shared between through movement and left/right turn and 960 vehicle/hour/lane for permissive left turns. For each link, the total saturated flow capacity is computed by adding up the capacities of all the lanes associated with it; see Figure 6 for an illustration. The resulting values for all the links are reported in Table 3. The external inflows $\lambda(t) \equiv \lambda$ are taken to be non-zero only on the boundary links. These values, which are estimated from loop detector data during weekday PM peak hour (between 4pm to 6pm) from May 1 to May 31, 2013, are reported in Table 4.

For every link, the turn ratios are chosen to be proportional to the number of lanes dedicated to each movement. For example, for link 44 (cf. Figure 6), the ratios are 0.5, 0.25 and 0.25 for through movement, right turn and left turn, respectively. As a result, the sum of entries of rows of R associated with links which have downstream exit links, shown in dashed arrow in Figure 5, is strictly less than one. An example is link 8. On the other hand, for links with no downstream exit

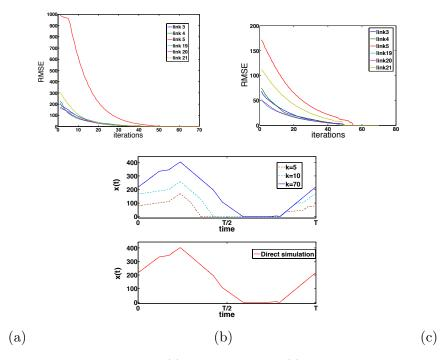


Figure 4: Evolution of RMSE between (a) $x^{(k)}$ and x^* , and (b) $z^{(k)}$ and z^* for a few representative links. (c) (top) $x_i^{(k)}$ from a few representative iterations and (bottom) x_i^* , both for i=17.

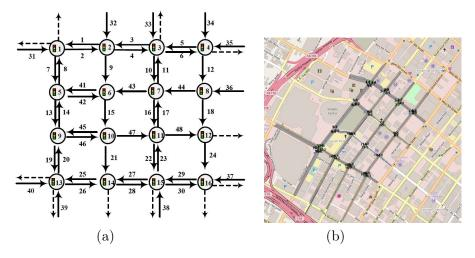


Figure 5: The Los Angeles downtown sub-network used in the simulations: (a) graph topology (b) map view.

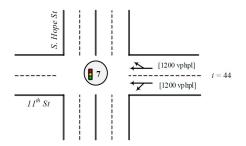


Figure 6: Illustration of *movements*, and *lanes* on link 44 at intersection number 7 in the network shown in Figure 5. Link number 44 contains two lanes: one lane supports through+right movements, and the second lane supports through+left movements. Therefore, the saturation capacity of link 44 is $c_4^{\rm max}=1200+1200=2400$ veh/hour, as also noted in Table 3.

links, e.g., link 44, the entries of the corresponding row in R add up to be equal to one. Combining this with the fact that the network shown in Figure 5 (a) is weakly connected, Assumption 1 is satisfied in this case. Moreover, matrix R and values in Tables 3 and 4 satisfy the stability condition in Definition 1. The link travel time parameters $\bar{\delta}_i$, $i \in \mathcal{E}$, are constant and taken to be equal to free-flow travel time, i.e., the link length divided by the link speed limit. These values are presented in Table 5.

Link ID (i)	1	2	3	4	5	6	7	8	9	10	11	12
$c_i^{ m max} \ ({ m veh/hour})$	7860	5100	4560	3960	3960	3000	4560	8500	6600	3000	2400	7000
$\theta_i \text{ (sec)}$	88	77	77	73	73	55	38	50	1	31	31	50
$g_i ext{ (sec)}$	52	43	43	48	48	48	53	36	44	44	40	49
Link ID (i)	13	14	15	16	17	18	19	20	21	22	23	24
$c_i^{ m max} \ ({ m veh/hour})$	4560	6600	6400	3000	3000	4800	3360	6600	4200	4260	3000	6300
$\theta_i \text{ (sec)}$	16	38	65	63	31	64	30	16	64	87	63	84
$g_i ext{ (sec)}$	51	53	59	52	44	54	44	51	44	39	52	39
Link ID (i)	25	26	27	28	29	30	31	32	33	34	35	36
$c_i^{ m max} \ ({ m veh/hour})$	2400	3000	3000	2400	2400	3000	7860	6600	2400	8500	4560	5200
$\theta_i \text{ (sec)}$	76	18	18	36	36	35	88	30	31	13	55	11
$g_i ext{ (sec)}$	44	45	45	51	51	49	52	45	40	40	48	39
Link ID (i)	37	38	39	40	41	42	43	44	45	46	47	48
$c_i^{ m max} \; ({ m veh/hour})$	3000	4260	7560	6060	6200	1500	5200	2400	3100	3000	2400	3000
$\theta_i \text{ (sec)}$	35	87	30	76	1	47	47	77	67	34	27	30
$g_i ext{ (sec)}$	49	39	44	44	36	44	44	44	37	29	36	34

Table 3: Parameters of link capacity functions.

Link ID (i)	31	32	33	34	35	36	37	38	39	40
$\lambda_i \text{ (veh/hour)}$	1271.4	270.4	755.3	573.3	414.7	694.2	185.9	185.9	1323.4	826.8

Table 4: External inflow on links located on the boundary of the network.

Figure 7 shows RMSE between the (x^*, z^*) obtained by direct simulation of (2), with initial condition $x_i(0) = 10$ for all $i \in \mathcal{E}$, over a sufficiently long time horizon, and the output $(x^{(k)}, z^{(k)})$

Link ID (i)	1	2	3	4	5	6	7	8	9	10	11	12	13	14	15	16	17	18	19	20	21	22	23	24
$\bar{\delta}_i \text{ (sec)}$	8	8	8	8	8	8	9	9	10	11	11	11	16	16	11	11	11	11	11	11	12	10	10	9
Link ID (i)	25	26	27	28	29	30	31	32	33	34	35	36	37	38	39	40	41	42	43	44	45	46	47	48
$\bar{\delta}_i \text{ (sec)}$	9	9	8	8	9	9	9	10	10	10	10	8	5	22	23	23	7	7	8	8	7	7	8	8

Table 5: Link travel time parameters.

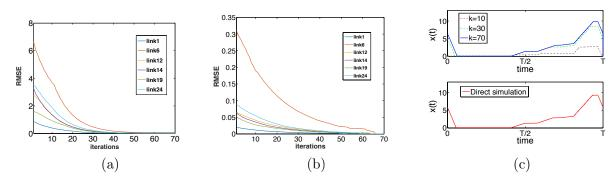


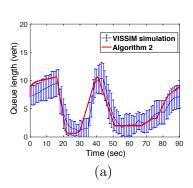
Figure 7: Evolution of RMSE between (a) $x^{(k)}$ and x^* , and (b) $z^{(k)}$ and z^* for a few representative links. (c) (top) $x_i^{(k)}$ from a few representative iterations and (bottom) x_i^* , both for i=22.

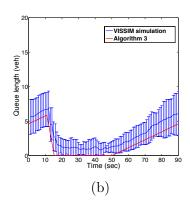
of Algorithm 2 during various iterations. The monotonically decreasing RMSE in Figure 7 (a) and (b) illustrates the monotonic convergence of the iterates of Algorithm 2 to the desired periodic orbit (x^*, z^*) . Figure 7 (c) illustrates uniform monotone convergence of $x_i^{(k)}$ to x_i^* , as stated in Proposition 5, for a sample link.

We further compare the queue length obtained from Algorithm 2 with microscopic traffic simulations in PTV VISSIM run for a 2-hour scenario starting from zero initial condition. Figure 8 compares the queue length from the last 20 cycles in VISSIM simulations, and steady-state computations from Algorithm 2, for a few representative links. For the queue lengths from VISSIM, the figure plots the mean queue length (obtained from last 20 cycles), as well as one standard deviation represented by the error bars. In spite of the fact that the dynamical model in (2) is a coarse approximation of the microscopic traffic dynamics, e.g., (2) neglects spillbacks, does not model dependency of link travel times on queue lengths, and utilizes a simplified abstraction of capacity function in the form of a rectangular pulse, the plots in Figure 8 show reasonable match between the steady-state corresponding to the two models. The mismatch, especially the shift in Figure 7(c), could be attributed to the aforementioned features that we ignored in our model.

8 Throughput Evaluation of Proportionally Fair Algorithm in Microsimulations

In our previous work in [14], we have adapted the well-known proportionally fair (PF) algorithm from communication networks as an adaptive traffic signal control algorithm. Its performance was compared against an another class of algorithms, called max-pressure algorithms [15], in [11]. In the context of stochastic networks, it is well-known that PF is throughput optimal, e.g., see [16]. In this study, our objective is to investigate, via micro-simulations in PTV VISSIM, to what extent is this result expected to hold true for signalized networks. To that purpose, we first recall a simple analytical procedure to compute an outer approximation of the throughput region. Simulations are then used to estimate a boundary point on the empirical throughput region. The difference





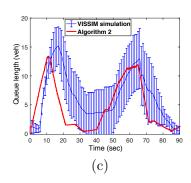


Figure 8: Comparison of queue length obtained from Algorithm 2 and VISSIM simulations for a few representative links (a) i=20, (b) i=36 and (c) i=15, in the network shown in Figure 5. Here, "queue length" for link i is equal to $x_i^*(t) + \sum_{j \in \mathcal{E}} R_{ji} \int_{\delta_{ji}}^0 z_j^*(t-s) \, ds$, i.e., it corresponds to the number of vehicles on link i which are stationary as well as in transit from upstream.

between this boundary point and the corresponding point on the outer approximation then gives a crude estimate of the sub-optimality. Adding more sampling points to the boundary of empirical throughput region to improve estimate of sub-optimality is ongoing, and will be reported in future.

8.1 Outer Approximation of the Throughput Region

The network throughput is described in terms of feasible external inflows. A set of (average) external inflows $\bar{\lambda}$ is said to be feasible for a given network under saturated flow capacities c^{\max} , a route choice model, and a traffic signal control policy if the fraction of vehicles spilling outside the boundary of the network is negligible. Since there are 10 entry points in our network in Figure 5, the set of feasible external inflows is a 10 dimensional set. In general, it is hard to compute this set exactly. We first describe a simple procedure to compute an outer approximation to this set. Let $z(\bar{\lambda}, R, c^{\max})$ be the corresponding vector of steady state flows under fixed-time controllers associated with various movements.

Then a necessary condition for the external inflow $\bar{\lambda}$ to be feasible is that the corresponding steady state flow satisfies the following at every intersection.

$$\sum_{r=1}^{m} \max_{(i,j)\in\phi_r} \frac{z_{ij}}{c_{ij}^{\max}} \le \frac{G}{T},\tag{12}$$

where $\{\phi_r\}_{r=1,\dots,m}$ is the set of the phases at the intersection, and $z_{ij}=z_iR_{ij}$ is the steady state flow corresponding to the movement (i,j) i.e., from link i incoming to the intersection to the link j outgoing from the intersection, and c_{ij}^{\max} having similar relationship to c_i^{\max} . (12) implies that the sum of the critical flow ratio associated with different phases, at every intersection, is less than the ratio of green light time to total cycle time. Such a condition is standard for fixed time controllers. It is reasonable to assume that these theoretical estimates provide an outer approximation of the capacity region under practical constraints including, finite queue length capacity, imperfect observation by loop detectors, the transient effects in saturated flow at the start and end of a green phase, etc.

8.2 Proportionally Fair (PF) Algorithm

Under our proposed PF algorithm, green time splits are updated at every intersection once every cycle. At a given intersection, one phase is arbitrarily selected to be the reference, and green time splits are updated at the beginning of this phase as follows. For every incoming link i, let \bar{x}_i be the queue length, averaged over the previous cycle. When the phases are disjoint, i.e., every movement is permitted in only one phase, the green time split for phase ϕ_r , $r \in \{1, ..., m\}$ is equal to $\sum_{i \in \phi} f(\bar{x}_i)/(\sum_{k \in \{1,...,m\}} \sum_{j \in \phi_k} f(\bar{x}_j))$, where

$$f(\bar{x}_i) = \bar{x}_i \exp\left(\frac{\eta \bar{x}_i}{B_i(B_i - \bar{x}_i)}\right), \qquad \eta > 0$$

is a *capacity-aware* scaling of the queue length for link i. When the phases have overlap, the green time splits under PF do not have an explicit expression, but can be obtained by solving a convex optimization problem similar to the one in [11].

8.3 Simulation Results

The simulation parameters are the same as the one used in Section 7.2. A boundary point on the throughput under PF policy is found as follows. We consider two scenarios corresponding to two values of R. In the first case, R is chosen to induce bottleneck in the interior of the network, and thereby allowing us to study the effect of η on throughput. In the second case, R is chosen to induce bottleneck on link 36. In each scenario, we start with nominal external inflows in Table 4, and then increase the component of the inflow corresponding to link 36 until the fraction of vehicles spilling outside the network at each of the entry points is less than 5 %. We repeat this procedure by choosing a few values of length of the entry links, and then extrapolating the curve fit to estimate the value of throughput that is not affected by the finite length of the entry links. The corresponding throughput vs. length plots for the two R scenarios are plotted in Figure 9. In each simulation, the throughput values were optimized for η . Note that the upper bound values are different in the two plots since the value of z in (12) depend on R.

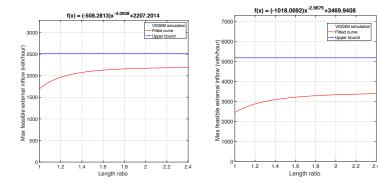


Figure 9: Comparison between empirical estimate of throughpout (red) and upper bound (blue) for different lengths of the entry link. The left figure corresponds to R which induces bottleneck in the interior of the network, and the figure on the right corresponds to R which induces bottleneck on the entry link 36. The caption on the top of each figure is the expression for the red curve obtained from regression.

As expected, there is a gap between the empirical estimate of throughput and the upper bound. In the first scenario, when the bottleneck is in the interior, we believe that throughput under PF can be increased by a principled consideration of offsets, which also effects its performance under spillbacks. In the second scenario, when the bottleneck is on the entry link, we believe that the upper bound is conservative because it does not take into account the loss in capacity due to the lane-changing effect.

9 Technical Proofs

9.1 Proof of Proposition 1

The feasible set for (2c) is non-empty (z = 0 is always feasible) and compact. Therefore, there exists at least one solution, say \hat{z} , to (2c).

We first note that if z and \tilde{z} satisfy the constraints in (2c), then so does z^{\max} defined by $z_i^{\max} = \max\{z_i, \tilde{z}_i\}$ for all $i \in \mathcal{E}$. This is because $z \leq c(t)$ and $\tilde{z} \leq c(t)$ implies that $z^{\max} \leq c(t)$, and therefore the first inequality in (2c) is trivially satisfied by z^{\max} . With respect to the second inequality, fix some $i \in \mathcal{I}$, and let $z_i^{\max} = z_i$ (without loss of generality). Then, $z_i^{\max} = z_i \leq \tilde{\lambda}_i + \sum_{j \in \mathcal{E}_i: z_j^{\max} = z_j} R_{ji} z_j + \sum_{j \in \mathcal{E}_i: z_j^{\max} = \tilde{z}_j} R_{ji} z_j \leq \tilde{\lambda}_i + \sum_{j \in \mathcal{E}_i: z_j^{\max} = z_j} R_{ji} z_j^{\max} + \sum_{j \in \mathcal{E}_i: z_j^{\max} = \tilde{z}_j} R_{ji} z_j^{\max} = \tilde{\lambda}_i + \sum_{j \in \mathcal{E}_i: z_j^{\max} = \tilde{z}_j} R_{ji} z_j^{\max} = \tilde{\lambda}_i + \sum_{j \in \mathcal{E}_i: z_j^{\max} = \tilde{z}_j} R_{ji} z_j^{\max} = \tilde{\lambda}_i + \sum_{j \in \mathcal{E}_i: z_j^{\max} = \tilde{z}_j} R_{ji} z_j^{\max} = \tilde{\lambda}_i + \sum_{j \in \mathcal{E}_i: z_j^{\max} = \tilde{z}_j} R_{ji} z_j^{\max} = \tilde{\lambda}_i + \sum_{j \in \mathcal{E}_i: z_j^{\max} = \tilde{z}_j} R_{ji} z_j^{\max} = \tilde{\lambda}_i + \sum_{j \in \mathcal{E}_i: z_j^{\max} = \tilde{z}_j} R_{ji} z_j^{\max} = \tilde{\lambda}_i + \sum_{j \in \mathcal{E}_i: z_j^{\max} = \tilde{z}_j} R_{ji} z_j^{\max} = \tilde{\lambda}_i + \sum_{j \in \mathcal{E}_i: z_j^{\max} = \tilde{z}_j} R_{ji} z_j^{\max} = \tilde{\lambda}_i + \sum_{j \in \mathcal{E}_i: z_j^{\max} = \tilde{z}_j} R_{ji} z_j^{\max} = \tilde{\lambda}_i + \sum_{j \in \mathcal{E}_i: z_j^{\max} = \tilde{z}_j} R_{ji} z_j^{\max} = \tilde{\lambda}_i + \sum_{j \in \mathcal{E}_i: z_j^{\max} = \tilde{z}_j} R_{ji} z_j^{\max} = \tilde{\lambda}_i + \sum_{j \in \mathcal{E}_i: z_j^{\max} = \tilde{z}_j} R_{ji} z_j^{\max} = \tilde{\lambda}_i + \sum_{j \in \mathcal{E}_i: z_j^{\max} = \tilde{z}_j} R_{ji} z_j^{\max} = \tilde{\lambda}_i + \sum_{j \in \mathcal{E}_i: z_j^{\max} = \tilde{z}_j} R_{ji} z_j^{\max} = \tilde{\lambda}_i + \sum_{j \in \mathcal{E}_i: z_j^{\max} = \tilde{z}_j} R_{ji} z_j^{\max} = \tilde{\lambda}_i + \sum_{j \in \mathcal{E}_i: z_j^{\max} = \tilde{z}_j} R_{ji} z_j^{\max} = \tilde{\lambda}_i + \sum_{j \in \mathcal{E}_i: z_j^{\max} = \tilde{\lambda}_i} R_{ji} z_j^{\max} = \tilde{\lambda}_i + \sum_{j \in \mathcal{E}_i: z_j^{\max} = \tilde{\lambda}_i} R_{ji} z_j^{\max} = \tilde{\lambda}_i + \sum_{j \in \mathcal{E}_i: z_j^{\max} = \tilde{\lambda}_i} R_{ji} z_j^{\max} = \tilde{\lambda}_i + \sum_{j \in \mathcal{E}_i: z_j^{\max} = \tilde{\lambda}_i} R_{ji} z_j^{\max} = \tilde{\lambda}_i + \sum_{j \in \mathcal{E}_i: z_j^{\max} = \tilde{\lambda}_i} R_{ji} z_j^{\max} = \tilde{\lambda}_i + \sum_{j \in \mathcal{E}_i: z_j^{\max} = \tilde{\lambda}_i} R_{ji} z_j^{\max} = \tilde{\lambda}_i + \sum_{j \in \mathcal{E}_i: z_j^{\max} = \tilde{\lambda}_i} R_{ji} z_j^{\max} = \tilde{\lambda}_i + \sum_{j \in \mathcal{E}_i: z_j^{\max} = \tilde{\lambda}_i} R_{j$

In order to prove the first part of (5), let $\hat{z}_i < c_i(t)$ for some $i \in \mathcal{E} \setminus \mathcal{I}(x)$. Then, a small increase in \hat{z}_i will trivially maintain feasibility of the first set of constraints in (2c), and also maintains feasibility with respect to the second set of constraints because it only affects the right hand side which increases with increase in \hat{z}_i . However, increasing \hat{z}_i strictly increases the objective, thereby contradicting optimality of \hat{z} .

With regards to the second part of (5), if $c_i(t) < \tilde{\lambda}_i(t) + \sum_{j \in \mathcal{E}_i} R_{ji} \hat{z}_j$ for some $i \in \mathcal{I}(x)$, then the proof follows along the same lines as the first part of (5). Allowing $\hat{z}_i < \tilde{\lambda}_i(t) + \sum_{j \in \mathcal{E}_i} R_{ji} \hat{z}_j < c_i(t)$ for some $i \in \mathcal{I}(x)$ leads to a contradiction for similar reason.

9.2 Proof of Proposition 2

Once the solution $(x(t), \beta(t))$ to (2) is proven to exist and be unique, its non-negativity follows from the constraint on z(x,t) in (2c). Our approach to showing the existence and uniqueness of solution to (2) is to show it on contiguous intervals $[0, \Delta), [\Delta, 2\Delta), \ldots, \Delta > 0$ is chosen to be (the greatest) common divisor of: (i) time instants in $[-\bar{\delta}, 0]$ corresponding to switch in values of z(t); (ii) time instants in [0, T] corresponding to switch in values of $\lambda(t)$ and c(t); and (iii) $\{\delta_{ji}\}_{j,i\in\mathcal{E}}$. Under Assumption 2, such a $\Delta > 0$ exists if, e.g., the three types of quantities are all rational numbers.

The next result establishes the required existence and uniqueness of solution to (2) over $[0, \triangle)$, along with an important *input-output* property.

Lemma 1. If $\tilde{\lambda}: [0, \triangle) \to \mathbb{R}^{\mathcal{E}}_{\geq 0}$ is piece-wise constant and non-increasing, and $c: [0, \triangle) \to \mathbb{R}^{\mathcal{E}}_{\geq 0}$ is constant, then, for any $x(0) \in \mathbb{R}^{\mathcal{E}}_{\geq 0}$, there exists a unique solution $x: [0, \triangle) \to \mathbb{R}^{\mathcal{E}}_{\geq 0}$ to (2). Moreover, $z: [0, \triangle) \to \mathbb{R}^{\mathcal{E}}_{\geq 0}$ is piece-wise constant and non-increasing.

Proof. (2c) and Proposition 1 imply that z(x,t) remains constant over a time interval if so do $\tilde{\lambda}(t), c(t)$ and $\mathcal{I}(x)$. Let $(\tau_1, \tau_2, \ldots,) \in (0, \Delta)$ be the finite number of time instants corresponding to changes in the value of $\tilde{\lambda}(t)$. Since $\tilde{\lambda}(t)$ and c(t) are constant over $[0, \tau_1), z(x,t)$ will remain constant at least until say at $t_s \in [0, \tau_1)$ when there is possibly a change in $\mathcal{I}(x)$. This also implies the existence and uniqueness of solution to (2) over $[0, t_s)$. Moreover, since z(x,t) is constant over $[0, t_s)$, if $x_i(t=0^+)=0$ for some $i \in \mathcal{E}$, then $x_i(t)\equiv 0$ over $[0, t_s]$. Thus, a change in the set $\mathcal{I}(x)$ at t_s could only involve its expansion. Therefore, (2c) implies that $z(x(t_s), t_s) \leq z(x(t_s^-), t_s^-)$. Continuing along these lines, $\mathcal{I}(x)$ is non-contracting over $[0, \tau_1)$. Since $\tilde{\lambda}(\tau_1) < \tilde{\lambda}(\tau_1^-)$ by assumption, (2c) implies that $\mathcal{I}(x(\tau_1^-)) \subsetneq \mathcal{I}(x(\tau_1))$, and hence also $z(x(\tau_1), \tau_1) \leq z(x(\tau_1^-), \tau_1^-)$. Collecting these facts together implies that $\mathcal{I}(x)$ is non-contracting and z(x,t) is non-increasing over $[0, \Delta)$. Combining this with the fact that $\mathcal{I}(x)$ can take at most $2^{\mathcal{E}}$ distinct values, implies that the total number of changes in $\mathcal{I}(x)$ over $[0, \Delta)$ are finite. Concatenating the unique solutions to (1) from between changes in $\mathcal{I}(x)$ gives the lemma.

Since z(t) is non-increasing and piece-wise constant in each of the intervals $[-\bar{\delta}, -\bar{\delta}+\Delta), \ldots, [0, \Delta)$ (cf. Lemma 1 and the assumption in Proposition 2), this implies that $\tilde{\lambda}(t)$ is non-increasing and piece-wise constant over $[\Delta, 2\Delta)$. One can then use Lemma 1 to show existence and uniqueness of solution over $[\Delta, 2\Delta)$. Recursive application of the procedure then proves Proposition 2.

9.3 Proof of Theorem 1

The structure of the proof of Theorem 1 follows closely along the lines of [7], with differences due to the combination of dynamics in (2a), and the fact that we allow $\underline{\delta} = 0$.

Lemma 2. Suppose $x_0 \le x'_0$, $\lambda(t) \le \lambda'(t)$ and c(t) = c'(t) for all $t \ge 0$, and $\{z(t), t \in [-\bar{\delta}, 0)\} \le \{z'(t), t \in [-\bar{\delta}, 0)\}$. If $\{\lambda(t), \lambda'(t), c(t), c'(t)\}$ are all piecewise constant, then the corresponding solutions to (2) satisfy $x(t) \le x'(t)$ and $z(t) \le z'(t)$ for all $t \ge 0$.

Proof. It suffices to show the result for a small time interval starting from zero. Moreover, it is sufficient to show that $x(t) \leq x'(t)$ in this interval, since this implies $\mathcal{I}(x'(t)) \subseteq \mathcal{I}(x(t))$, and hence $z(t) \leq z'(t)$ along the same lines as the proof of Lemma 1. We shall prove this for each component of x(t) and x'(t) independently. Fix a component $i \in \mathcal{E}$.

- 1. If $0 < x_{0,i} \le x'_{0,i}$, then, recalling (4), $\dot{x}_i(t=0) = \lambda_i(0) + \sum_{j \in \mathcal{E} \setminus \mathcal{E}_i} R_{ji} z_j(-\delta_{ji}) + \sum_{j \in \mathcal{E}_i} R_{ji} z_i(t=0) c_i(0) \le \lambda'_i(0) + \sum_{j \in \mathcal{E} \setminus \mathcal{E}_i} R_{ji} z'_j(-\delta_{ji}) + \sum_{j \in \mathcal{E}_i} R_{ji} z'_j(t=0) c'_i(t) = \dot{x}'_i$, where we have used the fact that $x_0 \le x'_0$ implies $z(0) \le z'(0)$. Hence $x(t) \le x'(t)$ for small time interval starting from zero.
- 2. Now consider the case when $0 = x_{0,i} \le x'_{0,i}$. If $x_i(t) \equiv 0$ for a small interval starting from zero, then trivially $x_i(t) \le x'_i(t)$ over that interval. Otherwise, the proof follows along the same lines as Case 1.

Lemma 3. If $\lambda(t)$, c(t), and $(x(0), \beta(0))$ satisfy Assumption 2, and if the stability condition in Definition 1 holds true, then the solution x(t) to (2) is bounded.

Proof. (2a) can be rewritten as
$$\dot{x}_i = \lambda_i(t) + \sum_{j \in \mathcal{E}} R_{ji} z_j(t) - z_i(t) + \Delta_i(t)$$
, where $\Delta_i(t) = \sum_{j \in \mathcal{E}} R_{ji} \left(z_j(t - \delta_{ji}) - z_j(t) \right)$. Therefore, $\int_s^t \Delta_i(r) dr = \sum_{j \in \mathcal{E}} R_{ji} \left(\int_{s - \delta_{ji}}^s z_j(r) - \int_{t - \delta_{ji}}^t z_j(r) \right) dr$.

Since $\delta_{ji} \leq \bar{\delta}$ and $z_j(r) \leq c_j(r)$ is bounded, it follows that $|\int_s^t \triangle(r) dr| \leq d\mathbf{1}$ for some constant d > 0. Suppose $x_i(t_0) > NT\bar{c}_i$ for some constant $N > \frac{d}{T\epsilon}$ and $t_0 \geq 0$, where $\epsilon > 0$ is from Definition 1. Since $x_i(t+T) - x_i(t) \geq -T\bar{c}_i$, we have $x_i(t) > 0$ for $t_0 \leq t \leq t_0 + NT$. Therefore,

$$x_i(t_0 + NT) - x_i(t_0) \le NT\bar{\lambda}_i + NT\sum_{j \in \mathcal{E}} R_{ji}\bar{c}_j - NT\bar{c}_i + d \le -NT\epsilon + d < 0$$

where we use the stability condition from Definition 1 in the second inequality. This is sufficient to show that $x_i(t)$ is bounded, since the queue length increments per cycle are upper bounded.

We next state an important result on *contraction* and a global attractivity property of (2a).

Proposition 6. Let the conditions in Proposition 2 hold true. If $(x(t), \beta(t))$ and $(\tilde{x}(t), \tilde{\beta}(t))$ denote the trajectories starting from (x_0, β_0) and $(\tilde{x}_0, \tilde{\beta}_0)$ respectively, then

$$||x(t) - \tilde{x}(t)||_1 + ||\beta(t) - \tilde{\beta}(t)||_1 \le ||x_0 - \tilde{x}_0||_1 + ||\beta_0 - \tilde{\beta}_0||_1 \tag{13}$$

Moreover, if the stability condition in Definition 1 is satisfied, then

$$\lim_{t \to \infty} \|x(t) - \tilde{x}(t)\|_{1} = 0, \qquad \lim_{t \to \infty} \|\beta(t) - \tilde{\beta}(t)\|_{1} = 0$$
(14)

Proof. Let $\bar{x}_{0,i} := \max\{x_{0,i}, \tilde{x}_{0,i}\}$ and $\underline{x}_{0,i} := \min\{x_{0,i}, \tilde{x}_{0,i}\}$, for all $i \in \mathcal{E}$. Let $\bar{\beta}_0$ and $\underline{\beta}_0$ be defined similarly. Therefore, $\|x_0 - \tilde{x}_0\|_1 = \sum_{i \in \mathcal{E}} |x_{0,i} - \tilde{x}_{0,i}| = \sum_{i \in \mathcal{E}} (\bar{x}_{0,i} - \underline{x}_{0,i}) = \|\bar{x}_0 - \underline{x}_0\|_1$. Similarly, $\|\beta_0 - \tilde{\beta}_0\|_1 = \|\bar{\beta}_0 - \underline{\beta}_0\|_1$. Let $(\bar{x}(t), \bar{\beta}(t))$ and $(\underline{x}(t), \underline{\beta}(t))$ be the trajectories starting from $(\bar{x}_0, \bar{\beta}_0)$ and $(\underline{x}_0, \underline{\beta}_0)$ respectively. Lemma 2 then implies that $\underline{x}(t) \leq x(t) \leq \bar{x}(t)$, $\underline{x}(t) \leq \tilde{x}(t) \leq \bar{x}(t)$, $\underline{\beta}(t) \leq \bar{\beta}(t)$, and $\underline{\beta}(t) \leq \bar{\beta}(t)$, which then implies that $\|x(t) - \tilde{x}(t)\|_1 \leq \|\bar{x}(t) - \underline{x}(t)\|_1$ and $\|\beta(t) - \bar{\beta}(t)\|_1 \leq \|\bar{\beta}(t) - \beta(t)\|_1$. Therefore, it suffices to show

$$\|\bar{x}(t) - \underline{x}(t)\|_{1} + \|\bar{\beta}(t) - \underline{\beta}(t)\|_{1} \le \|\bar{x}_{0} - \underline{x}_{0}\|_{1} + \|\bar{\beta}_{0} - \underline{\beta}_{0}\|_{1}$$
(15)

We show (15) using an intuitive argument similar to the one used in [7, Lemma 2]. Color the vehicles in the initial state (i.e., $(\bar{x}_0, \bar{\beta}_0)$ and $(\underline{x}_0, \underline{\beta}_0)$) red, and all the vehicles arriving after that as black. Therefore, the right hand side in (15) represents the excess red vehicles initially in the system with the larger initial condition. Subsequently, in each queue, there will be black and red vehicles. Change the service discipline in each queue so that all black vehicles are served ahead of every red vehicle. This has two implications. First, since the service times for red vehicles in each queue are the same in each of the two systems, every red vehicle common to both the systems receives identical service in the two systems. That is, more red vehicles depart the system starting from $(\bar{x}_0, \bar{\beta}_0)$ than in the system starting from $(\underline{x}_0, \underline{\beta}_0)$, i.e.,

$$\sum_{i \in \mathcal{E}} (\bar{x}_{0,i} + \sum_{j \in \mathcal{E}} R_{ji} \int_{-\delta_{ji}}^{0} \bar{z}_{i}(s) \, ds) - \sum_{i \in \mathcal{E}} \left(\bar{x}_{i}^{\text{red}}(t) + \sum_{j \in \mathcal{E}} R_{ji} \int_{t-\delta_{ji}}^{t} \bar{z}_{i}(s) \, ds \right) \\
\geq \sum_{i \in \mathcal{E}} (\underline{x}_{0,i} + \sum_{j \in \mathcal{E}} R_{ji} \int_{t-\delta_{ji}}^{t} \underline{z}_{i}(s) \, ds) - \sum_{i \in \mathcal{E}} \left(\underline{x}_{i}^{\text{red}}(t) + \sum_{j \in \mathcal{E}} R_{ji} \int_{t-\delta_{ji}}^{t} \underline{z}_{i}^{\text{red}}(s) \, ds \right)$$

i.e.,

$$\sum_{i \in \mathcal{E}} \left(\bar{x}_{i}^{\text{red}}(t) - \underline{x}_{i}^{\text{red}}(t) \right) + \sum_{i \in \mathcal{E}} \sum_{j \in \mathcal{E}} R_{ji} \int_{t - \delta_{ji}}^{t} \left(\bar{z}_{i}^{\text{red}}(s) - \underline{z}_{i}^{\text{red}}(s) \right) ds$$

$$\leq \sum_{i \in \mathcal{E}} \left(\bar{x}_{0,i} - \underline{x}_{0,i} \right) + \sum_{i \in \mathcal{E}} \sum_{j \in \mathcal{E}} R_{ji} \int_{-\delta_{ji}}^{0} \left(\bar{z}_{i}(s) - \underline{z}_{i}(s) \right) ds \quad \text{i.e.,}$$

$$\| \bar{x}^{\text{red}}(t) - \underline{x}^{\text{red}}(t) \|_{1} + \| \bar{\beta}^{\text{red}}(t) - \underline{\beta}^{\text{red}}(t) \|_{1} \leq \| \bar{x}_{0} - \underline{x}_{0} \|_{1} + \| \bar{\beta}_{0} - \underline{\beta}_{0} \|_{1} \tag{16}$$

Second, service of black vehicles is unaffected by red vehicles in both the systems. Therefore, the number of black vehicles in each queue, and in particular, the total number of black vehicles in the entire network for both the systems are the same at any time. This combined with (16) gives (15).

In order to prove (14), let $(\hat{x}(t), \hat{\beta}(t))$ be the trajectory starting from the initial condition (0,0). Since $||x(t) - \tilde{x}(t)||_1 \le ||x(t) - \hat{x}(t)||_1 + ||\tilde{x}(t) - \hat{x}(t)||_1$ and $||\beta(t) - \tilde{\beta}(t)||_1 \le ||\beta(t) - \hat{\beta}(t)||_1 + ||\tilde{\beta}(t) - \hat{\beta}(t)||_1$, it suffices to prove (14) for $(\tilde{x}(0), \tilde{\beta}(0)) = (\hat{x}(0), \hat{\beta}(0)) = (0,0)$. Using the red vehicle terminology from before, $||x(t) - \tilde{x}(t)||_1 + ||\beta(t) - \tilde{\beta}(t)||_1$ then denotes the number of red vehicles in $(x(t), \beta(t))$. Stability condition implies that all red vehicles eventually leave the network, i.e., $\lim_{t\to\infty} \left(||x(t) - \tilde{x}(t)||_1 + ||\beta(t) - \tilde{\beta}(t)||_1\right) = 0$.

We can now finish the proof of Theorem 1 as follows. Consider the trajectory starting from $(x(0), \beta(0)) = (0, 0)$. In particular, consider the sequence of following points on this trajectory: $\{(x(nT), \beta(nT))\}_{n=0}^{\infty}$. Monotonicity (Lemma 2) and boundedness (Lemma 3) implies that this sequence converges, say to (x^*, β^*) . We now establish that the trajectory starting from such a point is periodic. This, together with global attractivity implied by (14), then establishes Theorem 1, i.e., every trajectory converges to the periodic trajectory starting from (x^*, β^*) .

If $F(x((n-1)T), \beta((n-1)T)) = (x(nT), \beta(nT))$ denotes the associated Poincare map, then the desired periodicity is equivalent to showing $F(x^*, \beta^*) = (x^*, \beta^*)$, i.e., $(x^*(T), \beta^*(T)) = (x^*, \beta^*)$, i.e., $\lim_{n\to\infty} (x((n+1)T), \beta((n+1)T)) = (x^*, \beta^*)$, i.e., $\lim_{n\to\infty} F(x(nT), \beta(nT)) = (x^*, \beta^*)$. A sufficient condition for this is continuity of F, which follows from (13).

9.4 Technical Corollary

The following corollary to Lemma 2 and Proposition 6 is used in Section 6.

Corollary 1. Consider an isolated link i with T-periodic capacity function $c_i(t)$. Let $y_i(t)$ and $y_i'(t)$ be T-periodic inflow functions, both satisfying the stability condition in Definition 1, and $y_i(t) \leq y_i'(t)$ for all $t \in [0,T]$. If the corresponding steady state T-periodic queue lengths are $x_i^*(t)$ and $x_i^*(t)$ respectively, and the steady state T-periodic link outflows are $z_i^*(t)$ and $z_i^*(t)$ respectively, then $x_i^*(t) \leq x_i^*(t)$ and $z_i^*(t) \leq z_i^*(t)$ for all $t \in [0,T]$.

Proof. Let (x(t), z(t)) and (x'(t), z'(t)) be the system trajectories for the two systems, both starting from initial condition (x_0, β_0) . Lemma 2 implies that $x'(t) \geq x(t)$ and $z'(t) \geq z(t)$ for all $t \geq 0$. On the other hand, Theorem 1 implies that (x(t), z(t)) and (x'(t), z'(t)) converge to T-periodic trajectories $(x^*(t), z^*(t))$ and $(x^{*'}(t), z^{*'}(t))$ respectively. Combining these facts gives the desired result.

10 Conclusions and Recommendations

In this study, we proposed a delay differential equation framework to simulate queue length dynamics for signalized arterial networks. Under periodicity and stability conditions, existence of a globally attractive periodic orbit is established for fixed-time control. An iterative procedure is also provided to compute this periodic orbit without direct simulations. Collectively, these results provide useful computational tools to evaluate the performance of signalized arterial networks for given traffic signal control parameters.

We plan to extend the model and its analysis to capture spillbacks and dependency of interlink travel time on queue length. While the well-posedness of the model proposed in this study extends to a reasonable class of adaptive control policies, extensions of the steady-state analysis and computation remains to be done. We plan to leverage analysis from our previous work [14] for this purpose. We also plan to design traffic signal control optimization techniques which use representation of steady state queue lengths in terms of transition points as developed in this study. Finally, feedback control, possibly in a distributed manner, along the lines of recent work for green time split control, e.g., see [15], [11], would greatly facilitate scalability.

Specific recommendations are as follows:

- 1. Delay differential equations for queue length dynamics, with outflows given by solutions to linear program provide a promising framework for macroscopic traffic flow over signalized networks, possibly even under spillbacks. Rigorous understanding of the mathematical properties of these models is an interesting direction for the traffic flow theory community.
- 2. Non-harmonic representations of traffic flow over signalized networks have the potential to be a viable framework for performance evaluation.
- 3. While adaptive traffic signal control algorithms inspired by similar algorithms from stochastic networks, e.g., proportionally fait (PF), give higher throughput than fixed-time control, the well-known optimality results from stochastic networks do not appear to hold in microsimulations. This is possibly because there is not yet a definite adaptation of PF to address spillback and to integrate offset optimization, and the upper bound estimates for throughput from stochastic networks are optimistic for urban traffic networks.
- 4. Accurate evaluation of the fundamental limit on throughput under adaptive traffic signal control policies requires accurate modeling of the dependence of link-wise flow capacity on traffic flow. Our preliminary simulations in VISSIM suggest that the adjustment factors in HCM tend to underestimate this dependence.

11 Implementation

Not applicable.

12 References

References

[1] Markos Papageorgiou, Christina Diakaki, Vaya Dinopoulou, Apostolos Kotsialos, and Yibing Wang. Review of road traffic control strategies. *Proceedings of the IEEE*, 91(12):2043–2067, 2003.

- [2] GC D'ans and DC Gazis. Optimal control of oversaturated store-and-forward transportation networks. Transportation Science, 10(1):1–19, 1976.
- [3] K Aboudolas, M Papageorgiou, and E Kosmatopoulos. Store-and-forward based methods for the signal control problem in large-scale congested urban road networks. *Transportation Research Part C: Emerging Technologies*, 17(2):163–174, 2009.
- [4] K. Savla, E. Lovisari, and G. Como. On maximally stabilizing adaptive traffic signal control. In *Allerton Conference on Communication, Control and Computing*, pages 464–471, Monticello, IL, 2013.
- [5] Ton JJ van den Boom and Bart De Schutter. Modelling and control of discrete event systems using switching max-plus-linear systems. *Control engineering practice*, 14(10):1199–1211, 2006.
- [6] Jack Haddad, Bart De Schutter, David Mahalel, Ilya Ioslovich, and Per-Olof Gutman. Optimal steady-state control for isolated traffic intersections. *IEEE Transactions on automatic control*, 55(11):2612–2617, 2010.
- [7] Ajith Muralidharan, Ramtin Pedarsani, and Pravin Varaiya. Analysis of fixed-time control. *Transportation Research Part B: Methodological*, 73:81–90, 2015.
- [8] Nathan H Gartner and Rahul Deshpande. Harmonic analysis and optimization of traffic signal systems. In *Transportation and Traffic Theory 2009: Golden Jubilee*, pages 345–364. Springer, 2009.
- [9] Samuel Coogan, Eric Kim, Gabriel Gomes, Murat Arcak, and Pravin Varaiya. Offset optimization in signalized traffic networks via semidefinite relaxation. *Transportation Research Part B: Methodological*, 100:82–92, 2017.
- [10] Tung Le, Péter Kovács, Neil Walton, Hai L Vu, Lachlan LH Andrew, and Serge SP Hoogendoorn. Decentralized signal control for urban road networks. Transportation Research Part C: Emerging Technologies, 2015.
- [11] P. Hosseini and K. Savla. A comparison study between proportionally fair and max pressure controllers for signalized arterial networks. In *Transportation Research Board Annual Meeting*, 2016.
- [12] P. Hosseini and K. Savla. Queue length simulation for signalized arterial networks and steady state computation under fixed time control. *Transp. Research Part B: Methodological*, 2017. Under review.
- [13] C. S. Papacostas and P. D. Prevedouros. *Transportation Engineering and Planning*. Prentice Hall, 3 edition, 2001.
- [14] G. Nilsson, P. Hosseini, G. Como, and K. Savla. Entropy-like Lyapunov functions for the stability analysis of adaptive traffic signal controls. In *IEEE Conference on Decision and Control*, pages 2193— 2198, Osaka, Japan, 2015.
- [15] P. Varaiya. Max pressure control of a network of signalized intersections. *Transportation Research Part C: Emerging Technologies*, 36:177–195, November 2013.
- [16] Laurent Massoulié. Structural properties of proportional fairness: stability and insensitivity. The Annals of Applied Probability, pages 809–839, 2007.